

Cambridge International AS & A Level

CANDIDATE NAME					
CENTRE NUMBER			CANDIDATE NUMBER		

202435405

PHYSICS 9702/34

Paper 3 Advanced Practical Skills 2

October/November 2022

2 hours

You must answer on the question paper.

You will need: The materials and apparatus listed in the confidential instructions

INSTRUCTIONS

- Answer all questions.
- Use a black or dark blue pen. You may use an HB pencil for any diagrams or graphs.
- Write your name, centre number and candidate number in the boxes at the top of the page.
- Write your answer to each question in the space provided.
- Do **not** use an erasable pen or correction fluid.
- Do not write on any bar codes.
- You will be allowed to work with the apparatus for a maximum of 1 hour for each question.
- You should record all your observations in the spaces provided in the question paper as soon as these observations are made.
- You may use a calculator.
- You should show all your working and use appropriate units.

INFORMATION

- The total mark for this paper is 40.
- The number of marks for each question or part question is shown in brackets [].

For Examiner's Use		
1		
2		
Total		

This document has 12 pages.

You may not need to use all of the materials provided.

- 1 In this experiment, you will investigate the stability of a cylinder.
 - (a) (i) Use some of the sheets of paper to make a pile of approximate thickness 3 mm.
 - Using the calipers, measure and record the thickness *T* of the pile.

 $T = \dots [1]$

(ii) • Position the apparatus on the bench as shown in Fig. 1.1.

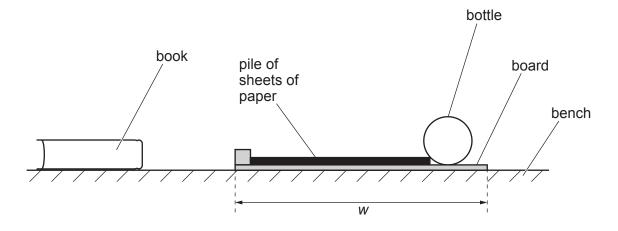


Fig. 1.1

Measure and record the width w of the board, as shown in Fig. 1.1.

 $w = \dots$ [1]

- **(b)** Use the stand and clamp to hold the rule vertically on the bench.
 - Slowly raise the end of the board, as shown in Fig. 1.2.

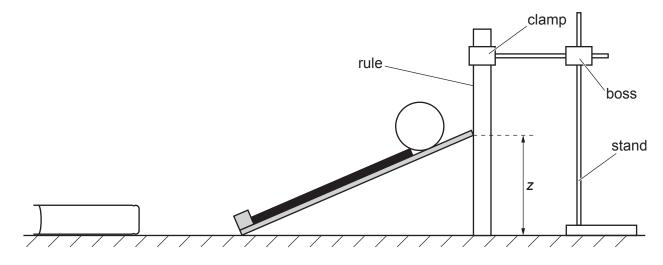


Fig. 1.2

 Measure and record the height z of the raised end of the board when the bottle rolls over the pile of paper.

z =


• Calculate θ using

$$\theta = \sin^{-1} \left(\frac{z}{w} \right).$$

$$\theta$$
 =[1]

(c)		ange the number of sheets of paper in the pile. Measure ${\it T}$ and ${\it z}$. Repeat until you have sof values of ${\it T}$ and ${\it z}$.	six
		cord your results in a table. Include values of θ and $\cos\theta$ in your table. e your values of $\cos\theta$ to three significant figures.	
			[9]
(d)	(i)	Plot a graph of $\cos \theta$ on the <i>y</i> -axis against <i>T</i> on the <i>x</i> -axis.	[3]
	(ii)		[1]
	(iii)	Determine the gradient and <i>y</i> -intercept of this line.	
		gradient =	
		y-intercept =	

[2]



(e)	It is suggested that	t the quantities	θ and T are	related by th	e equation
-----	----------------------	------------------	----------------------	---------------	------------

$$\cos \theta = a - bT$$

where a and b are constants.

Using your answers in (d)(iii), determine the values of a and b. Give appropriate units.

a –	 	 	
b =	 	 	
			[2]

[Total: 20]

You may not need to use all of the materials provided.

- 2 In this experiment, you will investigate the force acting on a magnet.
 - (a) (i) You have been provided with some of the apparatus already assembled, as shown in Fig. 2.1.

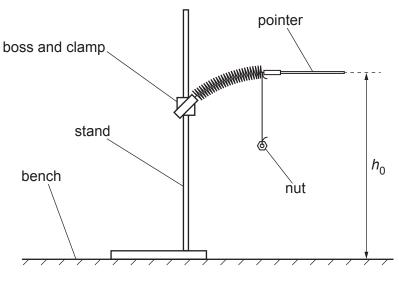


Fig. 2.1

Measure and record the height h_0 of the end of the pointer above the bench.

$$h_0 =$$
[1]

(ii) • Attach the small magnet to the nut, as shown in Fig. 2.2.

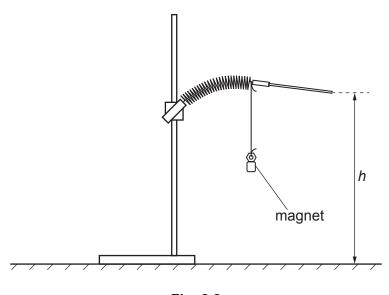


Fig. 2.2

• Measure and record the height *h* of the end of the pointer above the bench.

$$h =$$
 [1] 9702/34/O/N/22 **[Turn over**

	(iii)	•	Calculate the deflection $d_{\rm m}$ caused by the magnet, using	
			$d_{\rm m} = h_0 - h.$	
			d –	
			$d_{\rm m} = \dots$	
		•	Estimate the percentage uncertainty in your value of $d_{\rm m}$. Show your working.	
			percentage uncertainty =	% [1]
(b)	(i)	Υοι	u have been provided with a card showing the mass <i>m</i> of the magnet in g.	
		•	Determine the value of <i>m</i> in kg.	
			<i>m</i> =	ko
				Kg
		•	Calculate S using	
			$S = \frac{mg}{d_{\rm m}}$	
			where g is $9.81\mathrm{Nkg^{-1}}$.	
			S =	
				[1]
	(ii)	Jus	tify the number of significant figures that you have given for your value of S.	
				[1]

- (c) (i) You have been provided with a wire coil wound around a tube and connected to a component holder.
 - Use the second boss and clamp to position the tube so that the magnet hangs **inside** the tube, as shown in Fig. 2.3.

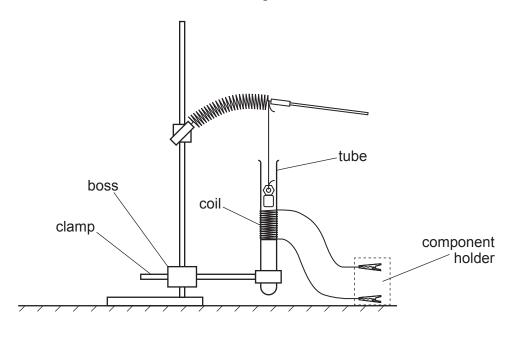


Fig. 2.3

• Adjust the position of the tube so that the magnet is just above the coil and is not touching the walls of the tube.

• Attach the circuit shown in Fig. 2.4.

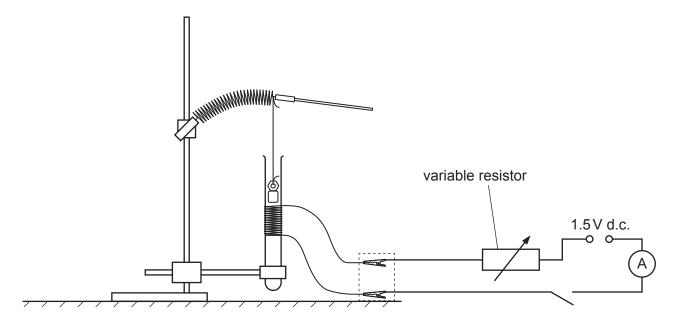


Fig. 2.4

- Close the switch and adjust the variable resistor until the ammeter reads approximately 0.3A, then open the switch.
- The magnet should have been pulled down when the current was flowing.
 If the magnet was not pulled down when the current was flowing, reverse the connections to the power supply.
- Close the switch.
- Measure and record the height *H* of the end of the pointer above the bench.

H =

• Record the ammeter reading *I*.

I =

Open the switch.

[2]

	(ii) •	 Close the switch and adjust the variable resistor until the ammeter rea approximately 0.7A. 	ids
	•	Measure and record the height <i>H</i> of the end of the pointer above the bench.	
		H =	
	•	Record the ammeter reading <i>I</i> .	
		<i>I</i> =	
	•	Open the switch.	[3]
(d)	It is s	uggested that the relationship between S , h , H and I is	
		S(h-H)=kI	
	where	e k is a constant.	
	Using	your data, calculate two values of <i>k</i> .	
		first value of <i>k</i> =	
		second value of k =	 [1]
(e)	It is s	uggested that the percentage uncertainty in the values of k is 20%.	
	Using	this uncertainty, explain whether your results support the relationship in (d).	
			[1]

(f)	(i)	Describe four sources of uncertainty or limitations of the procedure for this experiment.
		For any uncertainties in measurement that you describe, you should state the quantity being measured and a reason for the uncertainty.
		1
		2
		3
		4
		[4]
	(ii)	Describe four improvements that could be made to this experiment. You may suggest the use of other apparatus or different procedures.
		1
		2
		3
		4
		[4]

[Total: 20]

Permission to reproduce items where third-party owned material protected by copyright is included has been sought and cleared where possible. Every reasonable effort has been made by the publisher (UCLES) to trace copyright holders, but if any items requiring clearance have unwittingly been included, the publisher will be pleased to make amends at the earliest possible opportunity.

To avoid the issue of disclosure of answer-related information to candidates, all copyright acknowledgements are reproduced online in the Cambridge Assessment International Education Copyright Acknowledgements Booklet. This is produced for each series of examinations and is freely available to download at www.cambridgeinternational.org after the live examination series.

Cambridge Assessment International Education is part of Cambridge Assessment. Cambridge Assessment is the brand name of the University of Cambridge Local Examinations Syndicate (UCLES), which is a department of the University of Cambridge.