

Cambridge IGCSE[™]

CANDIDATE NAME					
CENTRE NUMBER			CANDIDATE NUMBER		

PHYSICS 0625/42

Paper 4 Theory (Extended)

October/November 2022

1 hour 15 minutes

You must answer on the question paper.

No additional materials are needed.

INSTRUCTIONS

- Answer all questions.
- Use a black or dark blue pen. You may use an HB pencil for any diagrams or graphs.
- Write your name, centre number and candidate number in the boxes at the top of the page.
- Write your answer to each question in the space provided.
- Do **not** use an erasable pen or correction fluid.
- Do not write on any bar codes.
- You may use a calculator.
- You should show all your working and use appropriate units.
- Take the weight of 1.0 kg to be 10 N (acceleration of free fall = $10 \,\mathrm{m/s^2}$).

INFORMATION

- The total mark for this paper is 80.
- The number of marks for each question or part question is shown in brackets [].

This document has 16 pages. Any blank pages are indicated.

1 Fig. 1.1 shows sea water flowing down a channel into a tank without splashing. The water is flowing at a rate of 800 kg/min. The length and width of the tank are 3.10 m and 1.20 m. The density of the sea water is 1020 kg/m³.

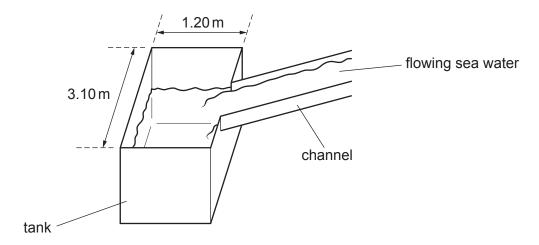


Fig. 1.1 (not to scale)

(a)	Initially,	the	tank	İS	empty.

Calculate the depth of water in the tank after 1.00 minute. Give your answer to three significant figures.

donth -	[3]
depth =	 ıo

(b) The height of the water decreases by 0.420 m as it flows down the channel.

Calculate the decrease in gravitational potential energy of the water each second.

decrease in gravitational potential energy =[3]

(c) The water stops flowing. The depth of water in the tank is 0.800 m.

Calculate the pressure at the bottom of the tank due to the water.

pressure =[3]

[Total: 9]

2

(a)	A pendulum swings with a time	period of appro	ximately one	second.	
	Describe how to use a stop-wat	ch to determine	e the time peri	od of the pendulum.	
					[3
					-
(b)	Complete Table 2.1 by writing following devices is used to mea				one of the
	digital balance	measuring c	ylinder	metre rule	
	micrometer screw gauge	stop-watch		thermocouple	
		Tabl	e 2.1		
	quantity			device	
	volume of water in a glass				
	width of a small swimming poo	l			
	thickness of a piece of alumini	um foil			

[3]

[Total: 6]

3

(a)	Tida	State one other source of power which derives its energy from the Sun.
	(ii)	State one source of power which does not derive its energy from the Sun.
(b)	Fig.	3.1 shows a small water turbine driven by a tidal flow of water to generate electrica /er.
		surface of sea flow of water sea bed
	(i)	Fig. 3.1 Explain whether this method of generation of electrical power is renewable.
		[2]
	(ii)	The mass of water passing through the turbine each second is 6.0×10^3 kg. The speed of the water is $2.0 \mathrm{m/s}$. 40% of the kinetic energy of the water is converted to electrical energy.
		Calculate the electrical power generated.

power = [4]

[Total: 8]

4	(a)	Explain, in terms of the momentum of particles, how a gas exerts a pressure.
		[3]
	(b)	The temperature of a sample of gas is increased at constant volume.
		State and explain any change in the pressure of the gas.
		[2]
	(c)	Another sample of gas is in a sealed container of volume $170\mathrm{cm}^3$ and exerts a pressure of $9.0\times10^4\mathrm{Pa}$. The volume of the container decreases by $70\mathrm{cm}^3$ at constant temperature.
		Calculate the new pressure of the gas.
		pressure =[3]
		[Total: 8]

5 Fig. 5.1 shows an aluminium block after leaving a furnace in a factory.

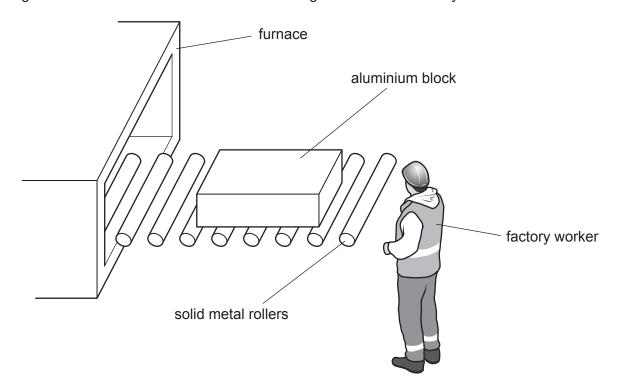


Fig. 5.1

(a) The mass of the block is 1200 kg and it is heated in the furnace from 20 °C to 380 °C. The aluminium block does not melt.

The specific heat capacity of aluminium is 960 J/(kg °C).

Calculate the thermal energy gained by the block in the furnace.

	thermal energy =[3	}]
(b)	Fig. 5.1 shows a factory worker standing 3 m from the block.	
	State and explain the main process by which thermal energy is transferred to the worker.	

ess by which thermal energy is transferred from the outer of their interior.	State and explain the main p surface of the solid metal rolle	(c)
[3]		
[Total: 9]		

6 (a) Fig. 6.1 shows a converging lens and an object OX. The focuses of the lens are labelled F.

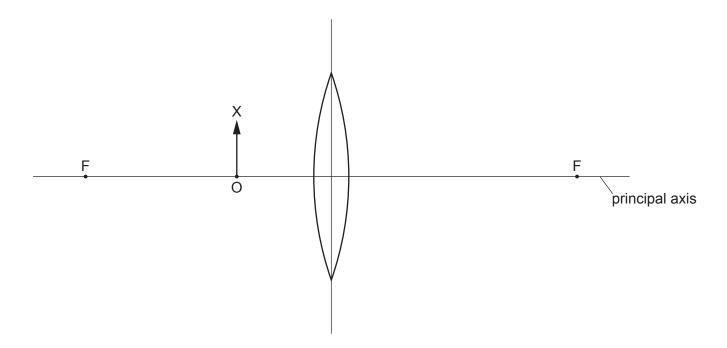


Fig. 6.1

(i) On Fig. 6.1, carefully draw **two** rays from X which locate the image of the object. Draw the image and label it IY.

Measure the distance from IY along the principal axis to the centre line of the lens.

distance =	 	
		[4]

(ii) State **two** reasons why the image IY is virtual.

1.	

(b) Fig. 6.2 shows a ray of green light passing into, through and out of a glass prism.

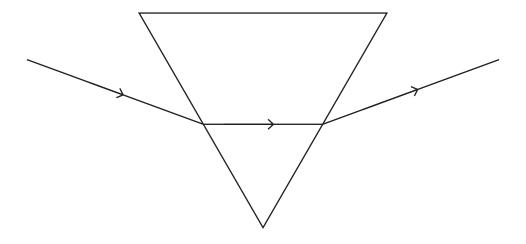


Fig. 6.2

A ray of blue light is incident on the prism on the same path as the incident ray of green light.

On Fig. 6.2, draw the path of the blue light through and out of the prism.

[Total: 9]

7 This question is about the magnetic fields around bar magnets. Fig. 7.1 shows two positions used by a student doing an experiment.



Fig. 7.1

(a) Fig. 7.2 shows a magnet, labelled magnet 1, placed on position 1.




Fig. 7.2

On Fig. 7.2, draw lines to show the pattern of the magnetic field produced by magnet 1. Place arrows on the lines to show the direction of the field. [3]

(b) Magnet 1 is removed from position 1. Fig. 7.3 shows another magnet, labelled magnet 2, placed on position 2.



Fig. 7.3

On Fig. 7.3, draw, at the right-hand end of position 1, a line with an arrow to show the direction of the magnetic field produced by magnet 2. [1]

(c) Fig. 7.4 shows magnet 1 placed on position 1 and magnet 2 placed on position 2.



Fig. 7.4

(i)	State the direction of the force that the N pole of magnet 2 exerts on the N pole of magnet 1.
(ii)	Justify your answer to (c)(i).
	[1] [Total: 6]

8 Fig. 8.1 shows an electrical circuit.

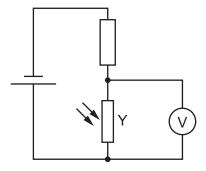


Fig. 8.1

State any effect on the resistance of component Y.
State and explain any effect on the reading of the voltmeter.

[3]

(b) The circuit shown in Fig. 8.2 is switched on for 2.0 min.

(a) The light intensity at the circuit increases from dark to bright.

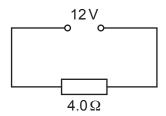


Fig. 8.2

The current in the $4.0\,\Omega$ resistor is $3.0\,A$ and the magnitude of the charge on an electron is $1.6\times10^{-19}\,C$.

(i) Calculate the number of electrons that pass through the resistor each second.

number =[3]

(ii) Calculate the power dissipated by the resistor.

power =[2]

[Total: 8]

- 9 (a) Draw the symbol for:
 - (i) a diode

[1]

(ii) a NOT gate.

[1]

(b) (i) Fig. 9.1 shows a digital circuit.

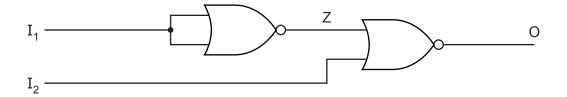


Fig. 9.1

Complete the truth table shown in Table 9.1.

Table 9.1

I ₁	I ₂	Z	0
0	0		
0	1		
1	0		
1	1		

[2]

(ii) State another single gate which is equivalent to the part of the circuit between ${
m I_1}$ and Z.

.....[1]

(c) Using **two** logic gates, design and draw a digital circuit with two inputs and two outputs which has the truth table shown in Table 9.2.

Use either the usual logic gate symbols or correctly labelled square boxes in your diagram.

Table 9.2

input 1	input 2	output 1	output 2	
0	0	0	1	
0	0	1	1	
1		1	1	
1	1	1	0	

[4]

[Total: 9]

10 (a)		The	magnitude of the charge on a β (beta)-particle is 1.6 \times 10 ⁻¹⁹ C.	
		(i)	State the proton number and nucleon number of an α (alpha)-particle.	
			proton number	
			nucleon number	[2
		(ii)	Determine the magnitude of the charge of an α (alpha)-particle.	
			charge	 [1]
	·		ucleus of radium-230 consists of 88 protons and 142 neutrons. Radium-230 is radioactidecays by β (beta)-emission to an isotope of actinium. The symbol for radium is Ra asymbol for actinium is Ac.	
		Writ	te down the nuclide equation for this decay.	
				[3]
(c)			half-life of radium-230 is 93 min. A sample contains 9.6×10^{-12} g of radium-230.	
		Cal	culate the mass of radium in the sample after 279 min.	
			mass =	[2]
			[Total:	8]

BLANK PAGE

Permission to reproduce items where third-party owned material protected by copyright is included has been sought and cleared where possible. Every reasonable effort has been made by the publisher (UCLES) to trace copyright holders, but if any items requiring clearance have unwittingly been included, the publisher will be pleased to make amends at the earliest possible opportunity.

To avoid the issue of disclosure of answer-related information to candidates, all copyright acknowledgements are reproduced online in the Cambridge Assessment International Education Copyright Acknowledgements Booklet. This is produced for each series of examinations and is freely available to download at www.cambridgeinternational.org after the live examination series.

Cambridge Assessment International Education is part of Cambridge Assessment. Cambridge Assessment is the brand name of the University of Cambridge Local Examinations Syndicate (UCLES), which is a department of the University of Cambridge.